

Description

The Si4830 is the first wheel-tuned digital CMOS AM/FM radio receiver IC that integrates the complete receiver function from antenna input to audio output. Leveraging Silicon Laboratories' proven and patented digital low intermediate frequency (low-IF) receiver architecture, the Si4830 delivers superior RF performance and interference rejection in both AM and FM bands. Additionally, the digital core provides advanced audio conditioning for all environments, removing pops, clicks, and loud static in variable signal conditions. The superior control algorithm integrated in Si4830 provides easy and reliable control interface while eliminating all the manual tuned external components used in traditional solutions.

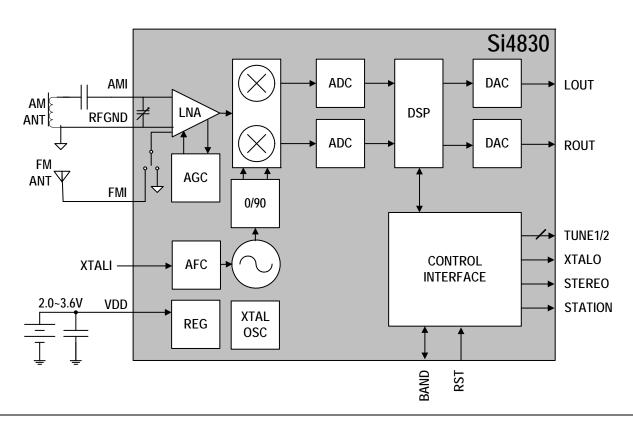
Like other successful audio products from Silicon Labs, Si4830 offers unmatched integration and PCB space savings with minimum external components and less than 20 mm² of board area, excluding the antenna inputs. The high integration and complete system production test simplifies design-in, increases system quality, and improves manufacturability. The receiver has very low power consumption, runs off two AAA batteries, and delivers the performance benefits of digital tuning to the legacy analog radio market.

Features

- Worldwide FM band support (64–108 MHz)
- Worldwide AM band support (520-1710 kHz)
- Selectable support for all AM/FM regional bands
- Wheel-tuned / Mechanical-tuned frequency support
- Mechanical volume control + off/on
- Excellent real-world performance
- Digital radio with leading low-IF architecture
- Automatic frequency control (AFC)
- Stereo/mono + tuning and stereo indicator
- EN55020 compliant
- Minimal BOM components w/ no manual alignment
- No external MCU required
- Two AAA batteries with 2.0 to 3.6 V supply voltage (T = 25° C)
- Wide range of ferrite loop sticks and air loop antennas
- 24-pin SSOP package
- RoHS compliant

Applications

- Table and portable radios
- Stereos
- Mini/micro systems
- Boomboxes
- Clock radios
- Modules
- Entertainment systems
- Toys, lamps, and any application needing an AM/FM radio





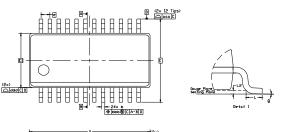
Selected FM Electrical Specifications

Parameter Symbol		Conditions	Min	Тур	Max	Units
Input Frequency	f _{RF}		64	—	108	MHz
Sensitivity		(S+N)/N = 26 dB	—	2.2	—	μV EMF
Input IP3			—	105	—	dBµV EMF
Adjacent Channel Selectivity		±200 kHz	_	50	—	dB
Alternate Channel Selectivity		±400 kHz	—	65	—	dB
Audio Output Voltage			_	80	—	mV _{RMS}
Audio S/N			—	53	—	dB
Audio THD			—	0.1	0.5	%

Selected AM Electrical Specifications

Parameter	Symbol	Conditions	Min	Тур	Max	Units
Input Frequency	f _{RF}		520	—	1710	kHz
Sensitivity		(S+N)/N = 26 dB	—	25	—	μV EMF
Audio S/N			—	56	—	dB
Audio Output Voltage			—	60	—	mV _{RMS}
Audio THD			—	0.1	—	%
Antenna Inductance			180	—	450	μH

Package Information



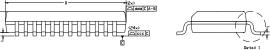
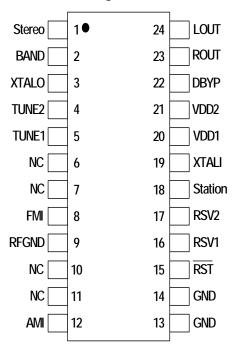


Table 1. Package Dimensions

Dimension	Min	Nom	Max		Dimension	Min	Nom	Max
А	_	_	1.75		L	0.40	_	1.27
A1	0.10	-	0.25		L2	0.25 BSC		
b	0.20	—	0.30		θ	0°	Ι	8°
С	0.10	-	0.25		aaa	0.20		
D		8.65 BSC			bbb	0.18		
E		6.00 BSC			CCC	0.10		
E1		3.90 BSC			ddd	0.10		
е		0.635 BSC						
Notes: 1. All dimensions shown are in millimeters (mm) unless otherwise noted. 2. Dimensioning and Tolerancing per ANSI Y14.5M-1994. 3. This drawing conforms to the JEDEC Solid State Outline MO-137, Variation								

 AE.
Recommended card reflow profile is per the JEDEC/IPC J-STD-020 specification for Small Body Components.

Pin Assignments

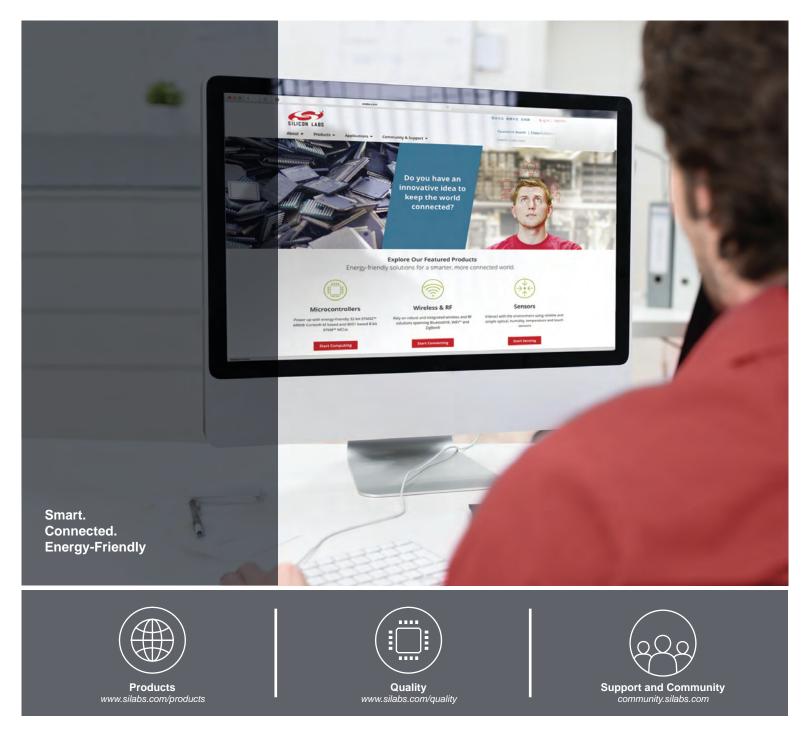


AM/FM Receiver

Copyright © 2010 by Silicon Laboratories

Silicon Laboratories and Silicon Labs are trademarks of Silicon Laboratories Inc.

Other products or brandnames mentioned herein are trademarks or registered trademarks of their respective holders



Disclaimer

Silicon Laboratories intends to provide customers with the latest, accurate, and in-depth documentation of all peripherals and modules available for system and software implementers using or intending to use the Silicon Laboratories products. Characterization data, available modules and peripherals, memory sizes and memory addresses refer to each specific device, and "Typical" parameters provided can and do vary in different applications. Application examples described herein are for illustrative purposes only. Silicon Laboratories reserves the right to make changes without further notice and limitation to product information, specifications, and descriptions herein, and does not give warranties as to the accuracy or completeness of the included information. Silicon Laboratories shall have no liability for the consequences of use of the information supplied herein. This document does not imply or express copyright licenses granted hereunder to design or fabricate any integrated circuits. The products must not be used within any Life Support System without the specific to result in significant personal injury or death. Silicon Laboratories products are generally not intended to support or sustain life and/or health, which, if it fails, can be reasonably expected to result in significant personal injury or death. Silicon Laboratories products are generally not intended for military applications. Silicon Laboratories used in weapons of mass destruction including (but not limited to) nuclear, biological or chemical weapons, or missiles capable of delivering such weapons.

Trademark Information

Silicon Laboratories Inc., Silicon Laboratories, Silicon Labs, SiLabs and the Silicon Labs logo, CMEMS®, EFM, EFM32, EFR, Energy Micro, Energy Micro logo and combinations thereof, "the world's most energy friendly microcontrollers", Ember®, EZLink®, EZMac®, EZRadio®, EZRadioPRO®, DSPLL®, ISOmodem ®, Precision32®, ProSLIC®, SiPHY®, USBXpress® and others are trademarks or registered trademarks of Silicon Laboratories Inc. ARM, CORTEX, Cortex-M3 and THUMB are trademarks or registered trademarks of ARM Holdings. Keil is a registered trademark of ARM Limited. All other products or brand names mentioned herein are trademarks of their respective holders.



Silicon Laboratories Inc. 400 West Cesar Chavez Austin, TX 78701 USA

http://www.silabs.com